Ambra - Belle - Concert - Elegance - Logic - Start fine bathroom furniture



AMBRA collection

Set 24 in. Depth 18 in. \cdot 2 Drawers



Finishes

Nordic Oak Samara Ash

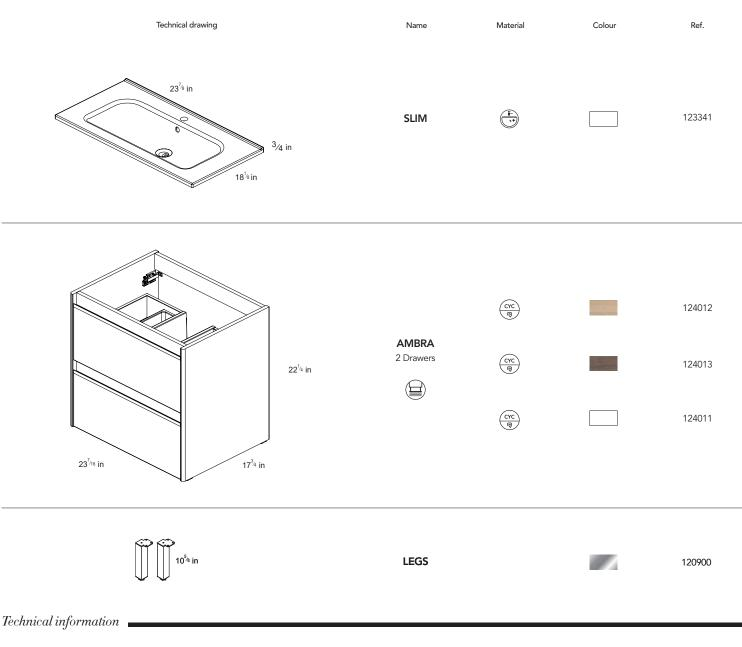


CYC ®









STRUCTURE MDF board in 5/8 in. continous wrapping in 2D/ Cyclum Process. **FRONT** MDF board in 5/8 in. continous wrapping in 2D/ Cyclum Process. HANDLE Integrated in the front of the furniture. DRAWER Drawers made in mokka textile polylaminate coated board with hidden parcial extraction runners with soft close system. Lower drawer useful space (widexhighxdepth): 20^{1/16} x 4^{5/16} x 12^{2/4} in. WALL HANGING BRACKET Hidden hanging bracket of directly assembled with great resistance and depth regulations. LEGS Metallic in bright chrome finish. (optional) PIPE DEPTH Pipe depth $2^{1/54}$ in.

AMBRA collection

Set 32 in. Depth 18 in. \cdot 2 Drawers





Nordic Oak Samara Ash



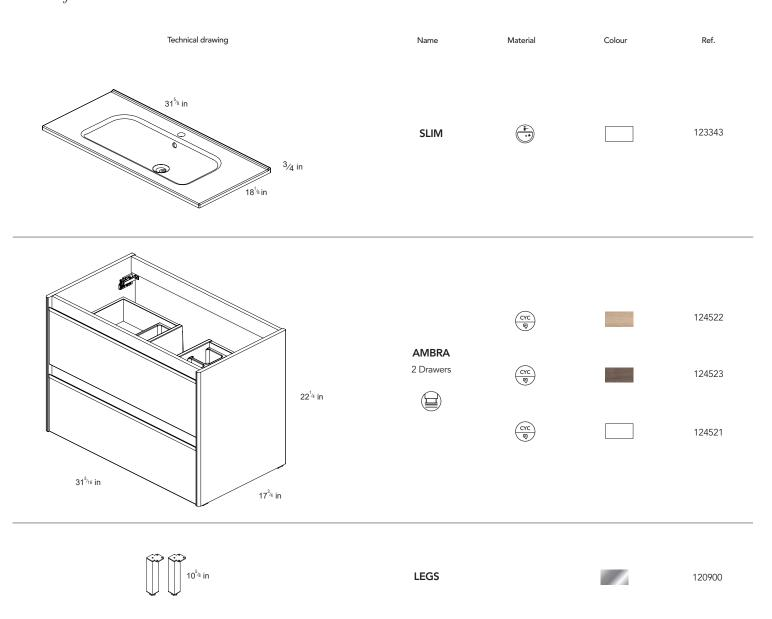












FRONT MDF board in 58 in. continous wrapping in 2D/ Cyclum Process.

HANDLE Integrated in the front of the furniture.

DRAWER Drawers made in mokka textile polylaminate coated board with hidden parcial extraction runners with soft close system. Includes organizer in upper drawer. Lower drawer useful space (widexhighxdepth): 2715/16 x 45/16 x 122/4 in.

WALL HANGING BRACKET Hidden hanging bracket of directly assembled with great resistance and depth regulations.

LEGS Metallic in bright chrome finish. (optional)

PIPE DEPTH Pipe depth 21/54 in.

AMBRA collection

Set 36 in. \cdot Depth 18 in. \cdot 2 Drawers \cdot 1 Door



Finishes Nordic Oak

Samara Ash



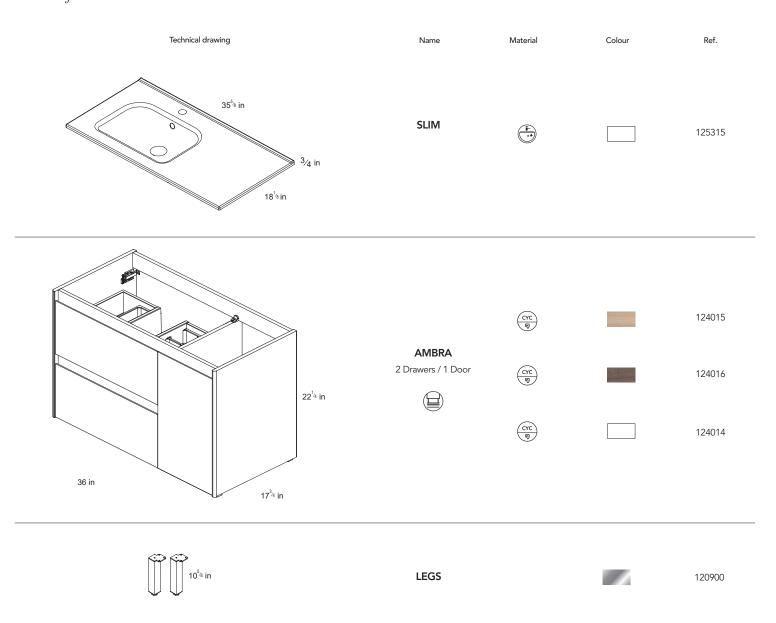












STRUCTURE MDF board in 5/8 in. continous wrapping in 2D/ Cyclum Process. FRONT MDF board in 5/8 in. continous wrapping in 2D/ Cyclum Process. HANDLE Integrated in the front of the furniture. DRAWER Drawers made in mokka textile polylaminate coated board with hidden parcial extraction runners with soft close system. Includes organizer in upper drawer. Lower drawer useful space (widexhighxdepth): 201/16 x 45/16 x 122/4 in. WALL HANGING BRACKET Hidden hanging bracket of directly assembled with great resistance and depth regulations. HINGE 105° opening, $1^{3/8}$ in. cap, easy assembly and soft close system. Metallic in bright chrome finish. (optional) LEGS PIPE DEPTH Pipe depth $2^{1/54}$ in.

AMBRA collection

Set 40 in. Depth 18 in. \cdot 2 Drawers



Finishes Nordic Oak

Samara Ash

CYC ®



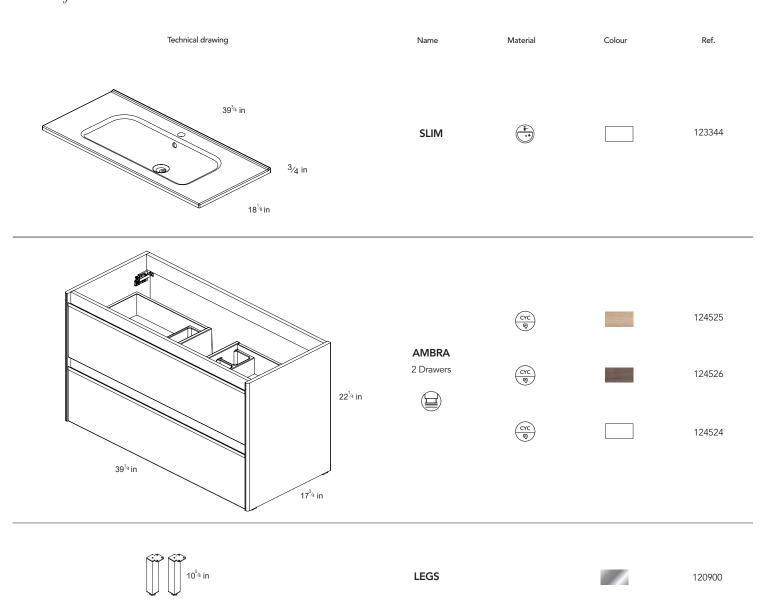












STRUCTURE MDF board in 58 in. continous wrapping in 2D/ Cyclum Process.

FRONT MDF board in 58 in. continous wrapping in 2D/ Cyclum Process.

HANDLE Integrated in the front of the furniture.

DRAWER Drawers made in mokka textile polylaminate coated board with hidden parcial extraction runners with soft close system. Includes organizer in upper drawer. Lower drawer useful space (widexhighxdepth): 35^{15/16} x 4^{5/16} x 12^{2/4} in.

WALL HANGING BRACKET Hidden hanging bracket of directly assembled with great resistance and depth regulations.

PIPE DEPTH Pipe depth 2^{1/54} in.

AMBRA collection

Set 48 in. \cdot Depth 18 in. \cdot 1 Door \cdot 2 Drawers \cdot 1 Door











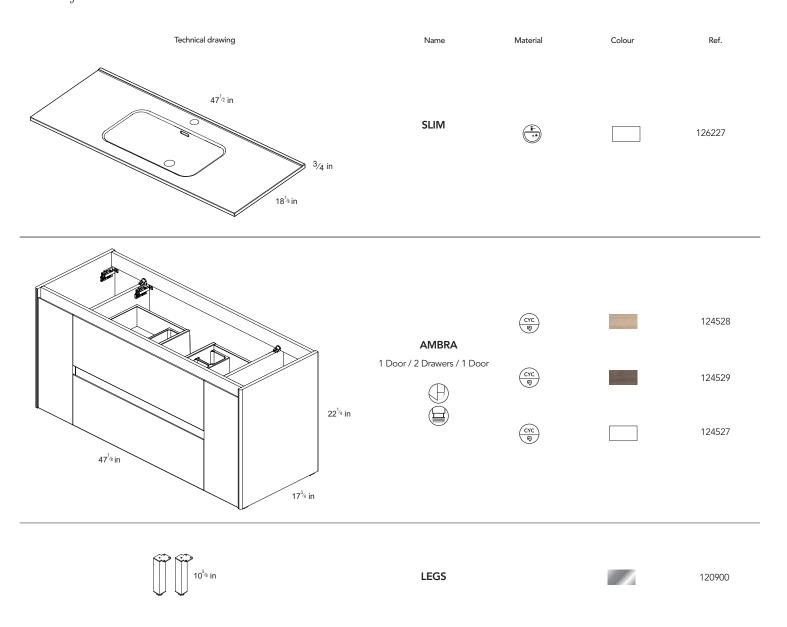












STRUCTURE MDF board in 5/8 in. continous wrapping in 2D/ Cyclum Process. FRONT MDF board in 5/8 in. continous wrapping in 2D/ Cyclum Process. HANDLE Integrated in the front of the furniture. DRAWER Drawers made in mokka textile polylaminate coated board with hidden parcial extraction runners with soft close system. Includes organizer in upper drawer. Lower drawer useful space (widexhighxdepth): 201/16 x 45/16 x 122/4 in. WALL HANGING BRACKET Hidden hanging bracket of directly assembled with great resistance and depth regulations. HINGE 105° opening, $1^{3/8}$ in. cap, easy assembly and soft close system. Metallic in bright chrome finish. (optional) LEGS PIPE DEPTH Pipe depth $2^{1/54}$ in.

AMBRA collection

Set 48 in. \cdot Depth 18 in. \cdot 2 Drawers \cdot 2 Doors





Samara Ash



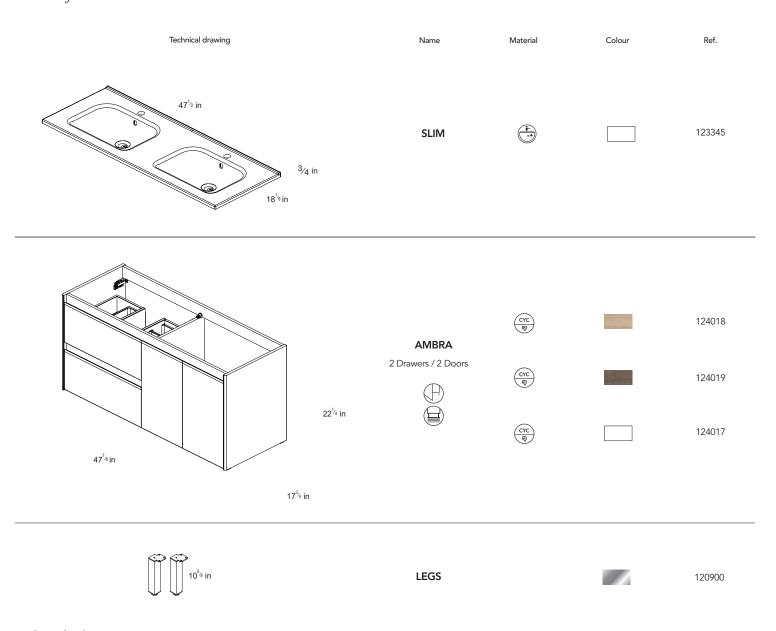












STRUCTURE	MDF board in 5/8 in. continous wrapping in 2D/ Cyclum Process.
FRONT	MDF board in 5/8 in. continous wrapping in 2D/ Cyclum Process.
HANDLE	Integrated in the front of the furniture.
DRAWER	Drawers made in mokka textile polylaminate coated board with hidden parcial extraction runners with soft close system. Includes organizer in upper drawer. Lower drawer useful space (widexhighxdepth): $20^{1/16} \times 4^{5/16} \times 12^{2/4}$ in.
WALL HANGING BRACKET	Hidden hanging bracket of directly assembled with great resistance and depth regulations.
HINGE	105° opening, 1 ^{3/8} in. cap, easy assembly and soft close system.
LEGS	Metallic in bright chrome finish. (optional)
PIPE DEPTH	Pipe depth 2 ^{1/54} in.

AMBRA collection

Column 12 in. \cdot Depth 10 in. \cdot 2 Doors







CYC ® Samara Ash



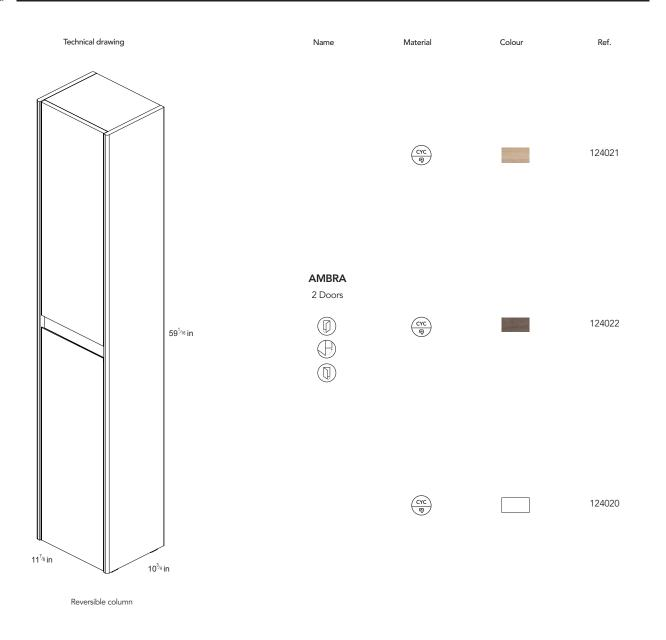












STRUCTURE	MDF board in 5/8 in. continous wrapping in 2D/ Cyclum Process.
FRONT	MDF board in 5/8 in. continous wrapping in 2D/ Cyclum Process.
HANDLE	Integrated in the front of the furniture.
INTERNAL DISRTIBUTION	2 mobile wooden shelves and 1 fixed wooden shelf.
HINGE	105° opening, Ø1 ^{3/8} in. cap, easy assembly and soft close system.

BELLE collection

Set 32 in. Depth 18 in. \cdot 3 Drawers



Finishes Samara Ash

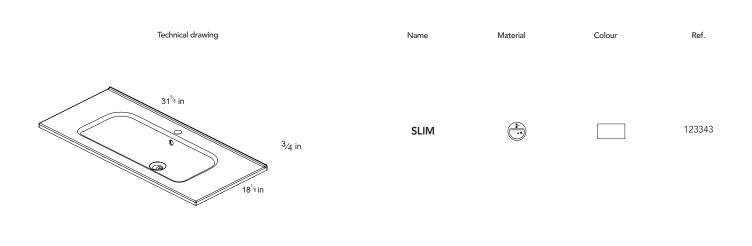


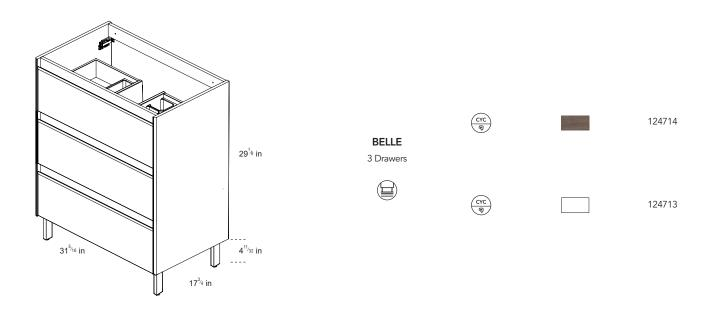












STRUCTURE	MDF board in 5/8 in. continous wrapping in 2D/ Cyclum Process.
FRONT	MDF board in 5/8 in. continous wrapping in 2D/ Cyclum Process.
HANDLE	Metallic in bright chrome finish.
DRAWER	Drawers made in mokka textile polylaminate coated board with hidden parcial extraction runners with soft close system. Includes organizer in upper drawer. Lower drawer useful space (widexhighxdepth): 27 ^{15/16} x 4 ^{5/16} x 12 ^{3/4} in.
WALL HANGING BRACKET	Hidden hanging bracket of directly assembled with great resistance and depth regulations.
LEGS	Bright chrome finish with adjustable leg included in unit.
PIPE DEPTH	Pipe depth 2 ^{3/8} in.

BELLE collection

Set 40 in. Depth 18 in. \cdot 3 Drawers



Finishes

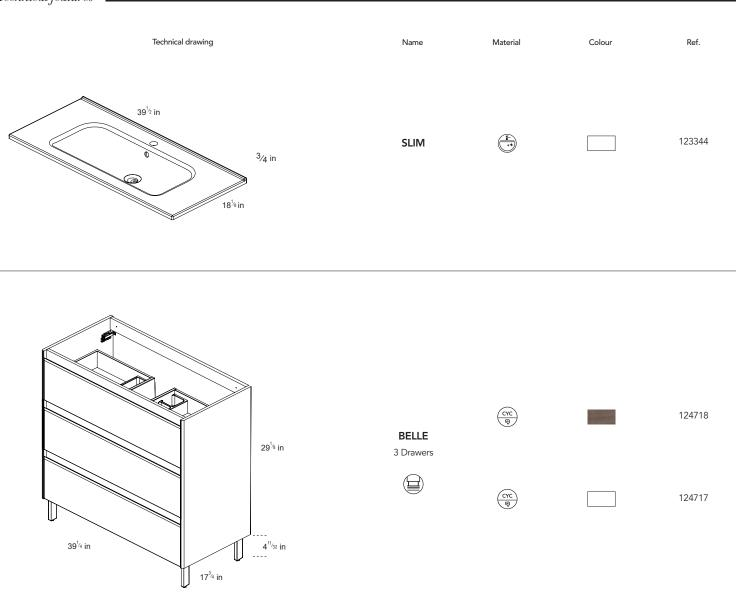
Samara Ash White











STRUCTURE	MDF board in 5/8 in. continous wrapping in 2D/ Cyclum Process.
FRONT	MDF board in 5/8 in. continous wrapping in 2D/ Cyclum Process.
HANDLE	Metallic in bright chrome finish.
DRAWER	Drawers made in mokka textile polylaminate coated board with hidden parcial extraction runners with soft close system. Includes organizer in upper drawer. Lower drawer useful space (widexhighxdepth): $35^{15/16} \times 4^{5/16} \times 12^{3/4}$ in.
WALL HANGING BRACKET	Hidden hanging bracket of directly assembled with great resistance and depth regulations.
LEGS	Bright chrome finish with adjustable leg included in unit.
PIPE DEPTH	Pipe depth 2 ^{3/8} in.

BELLE collection

Column 12 in. \cdot Depth 10 in. \cdot 2 Doors







White



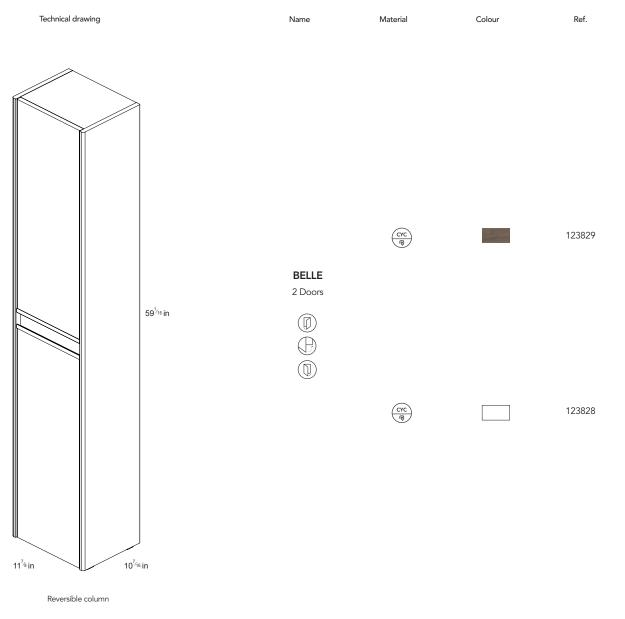


CYC ®









STRUCTURE MDF board in 5/8 in. continous wrapping in 2D/ Cyclum Process.

FRONT MDF board in 5/8 in. continous wrapping in 2D/ Cyclum Process.

HANDLE Integrated in the front of the furniture.

INTERNAL DISRTIBUTION 2 mobile wooden shelves and 1 fixed wooden shelf.

HINGE 105° opening, Ø13/8 in. cap, easy assembly and soft close system.

CONCERT collection

Set 32 in. Depth 18 in. \cdot 2 Drawers







Nordic Oak



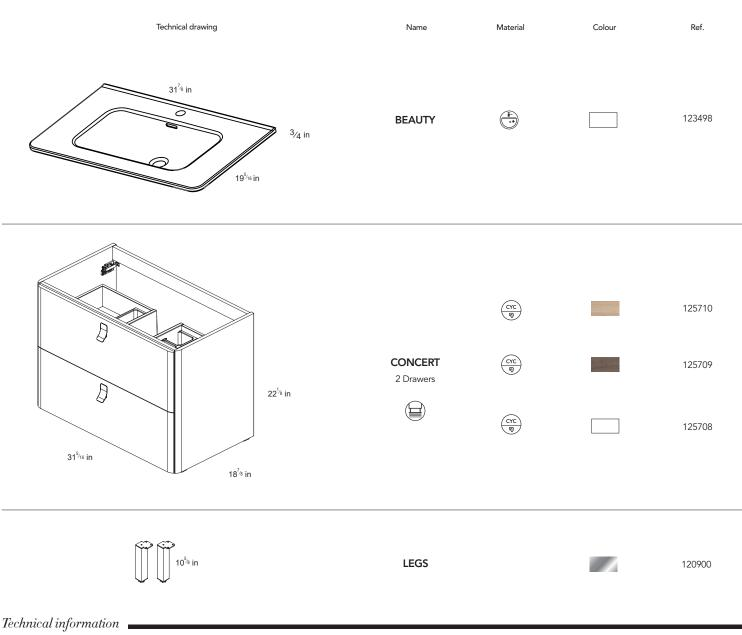
Samara Ash











STRUCTURE

FRONT MDF board in 5/8 in. continous wrapping in 2D / Cyclum Process. HANDLE Metallic bright chrome finish. Drawers made in mokka textile polylaminate coated board with hidden parcial extraction runners with soft close system. Lowerdrawer useful space (widexhighxdepth): $27^{15/16} \times 4^{5/16} \times 12^{3/4}$ in. DRAWER Hidden hanging bracket of directly assembled with great resistance and depth regulations. WALL HANGING BRACKET **LEGS** Metallic in bright chrome finish. (optional) PIPE DEPTH Pipe depth $2^{3/4}$ in.

MDF board in 5/8 in. continous wrapping in 2D / Cyclum Process.

CONCERT collection

Set 40 in. Depth 18 in. \cdot 2 Drawers

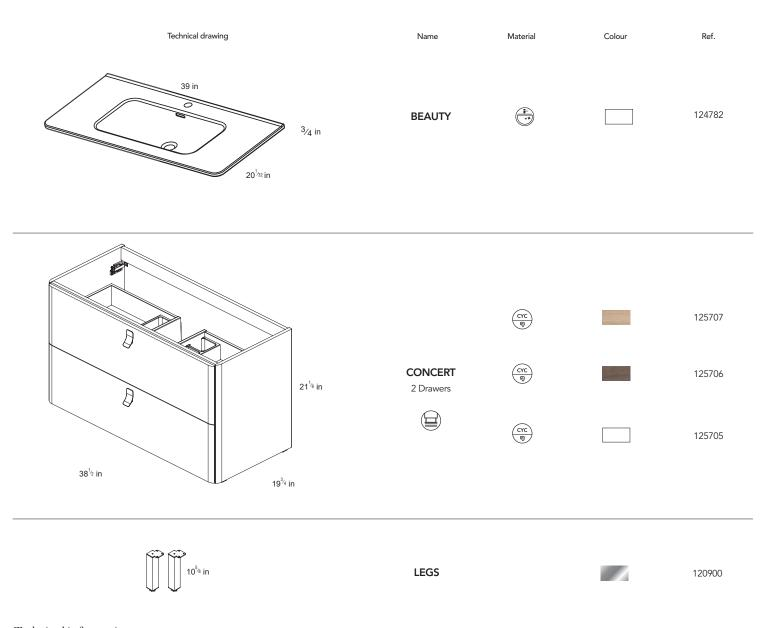












STRUCTURE

FRONT MDF board in 5/8 in. continous wrapping in 2D / Cyclum Process.

HANDLE Metallic bright chrome finish.

DRAWER Drawers made in mokka textile polylaminate coated board with hidden parcial extraction runners with soft close system. Lowerdrawer useful space (widexhighxdepth): 351³⁹¹⁶x4^{5/16}x12^{3/4}in.

WALL HANGING BRACKET Hidden hanging bracket of directly assembled with great resistance and depth regulations.

LEGS Metallic in bright chrome finish. (optional)

PIPE DEPTH Pipe depth 2^{3/4} in.

MDF board in 5/8 in. continous wrapping in 2D / Cyclum Process.

CONCERT collection

Column 14 in. \cdot Depth 10 in. \cdot 2 Doors







CYC ®

Samara Ash





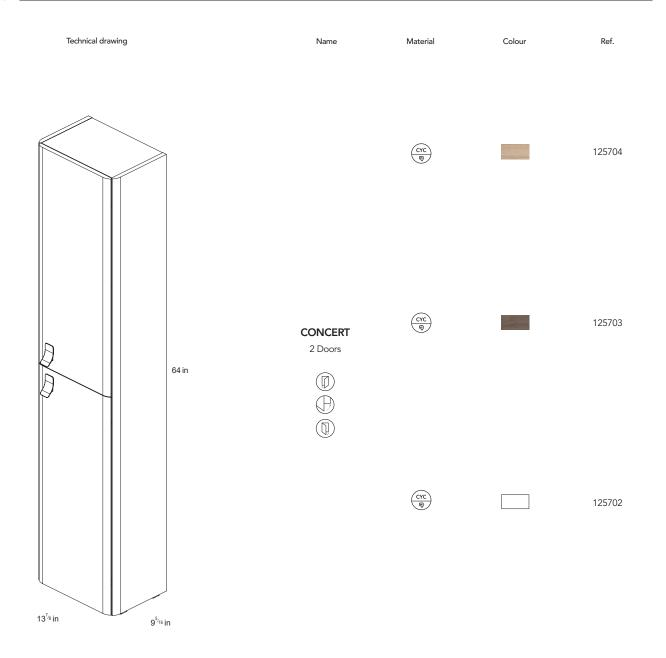












Technical information ____

STRUCTURE	MDF board in 5/8 in. continous wrapping in 2D / Cyclum Process.
FRONT	MDF board in 5/8 in. continous wrapping in 2D / Cyclum Process.
HANDLE	Metallic bright chrome finish.
INTERNAL DISRTIBUTION	2 mobile wooden shelves and 1 fixed wooden shelf.
HINGE	105° opening, Ø1 ^{3/8} in. cap, easy assembly and soft close system.

ELEGANCE collection

Set 24 in. Depth 18 in. \cdot 2 Drawers \cdot 1 Door











Technical drawing

Name

Material

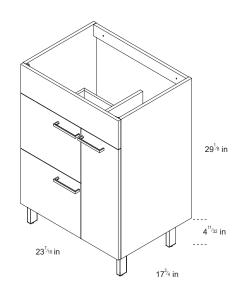
Colour

Ref.

SLIM

SLIM

123341





Technical information

STRUCTURE High gloss lacquered 5/8 in. board and texturized melamine 5/8 in. board.

FRONT High gloss lacquered 5/8 in. board and texturized melamine 5/8 in. board.

HANDLE Integrated in the front of the furniture.

DRAWER Drawers made in mokka textile polylaminate coated board with hidden parcial extraction runners with soft close system. Includes organizer in upper drawer. Lower drawer useful space (widexhighxdepth): 27^{15/16} x 4^{5/16} x 12^{2/4} in.

WALL HANGING BRACKET Hidden hanging bracket of directly assembled with great resistance and depth regulations.

HINGE 105° opening, 1^{3/8} in. cap, easy assembly and soft close system.

LEGS Finish according to the color of the handle.

PIPE DEPTH Pipe depth 2^{1/54} in.

ELEGANCE collection

Set 32 in. Depth 18 in. \cdot 2 Drawers \cdot 1 Door











Technical information

31⁵/₁₆ in

17³/₄ in

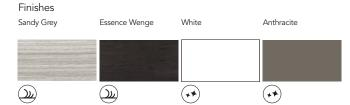
STRUCTURE High gloss lacquered 5/8 in. board and texturized melamine 5/8 in. board. FRONT High gloss lacquered 5/8 in. board and texturized melamine 5/8 in. board. HANDLE Integrated in the front of the furniture. DRAWER Drawers made in mokka textile polylaminate coated board with hidden parcial extraction runners with soft close system. Includes organizer in upper drawer. Lower drawer useful space (widexhighxdepth): 27^{15/16} x 4^{5/16} x 12^{2/4} in. WALL HANGING BRACKET Hidden hanging bracket of directly assembled with great resistance and depth regulations. HINGE 105° opening, $1^{3/8}$ in. cap, easy assembly and soft close system. Finish according to the color of the handle. **LEGS** PIPE DEPTH Pipe depth $2^{1/54}$ in.

126117

LOGIC collection

Set 24 in. Depth 18 in. · 2 Doors









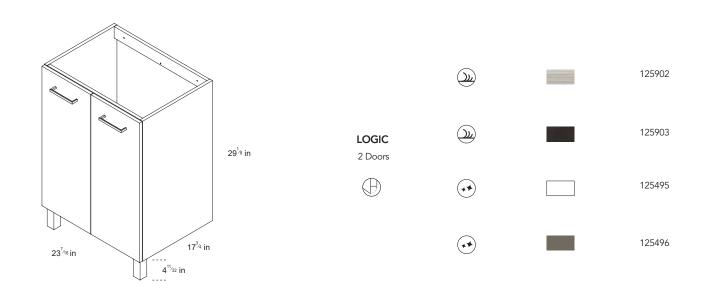


Technical drawing Name Material Colour Ref.

SLIM

SLIM

123341



Technical information

 ${\tt STRUCTURE} \qquad {\tt High gloss lacquered 5/8 in. board and texturized melamine 5/8 in. board.}$

FRONT High gloss lacquered 5/8 in. board and texturized melamine 5/8 in. board.

HANDLE Integrated in the front of the furniture.

WALL HANGING BRACKET Hidden hanging bracket of directly assembled with great resistance and depth regulations.

HINGE 105° opening, $1^{3/8}$ in. cap, easy assembly and soft close system.


LEGS Metallic in bright chrome finish.

PIPE DEPTH Pipe depth 2^{1/54} in.

LOGIC collection

Set 28 in. Depth 18 in. · 2 Doors





<u>34</u>







Technical drawing Name Material Colour Ref.

SLIM

SLIM

123342



Technical information

STRUCTURE High gloss lacquered 58 in. board and texturized melamine 58 in. board.

FRONT High gloss lacquered 58 in. board and texturized melamine 58 in. board.

HANDLE Integrated in the front of the furniture.

WALL HANGING BRACKET Hidden hanging bracket of directly assembled with great resistance and depth regulations.

HINGE 105° opening, 13/8 in. cap, easy assembly and soft close system.

LEGS Metallic in bright chrome finish.

PIPE DEPTH Pipe depth 21/54 in.

LOGIC collection

Set 32 in. Depth 18 in. \cdot 2 Doors





<u>36</u>







Technical drawing Name Material Colour Ref. 31⁵/₈ in 123343 SLIM 3/₄ in 125904 125905 **LOGIC** $29^{1/8}$ in 2 Doors 125497 125498 17³/₄ in $31^{5/_{16}}$ in 4¹¹/₃₂ in

Technical information

FRONT High gloss lacquered 58 in. board and texturized melamine 58 in. board.

High gloss lacquered 58 in. board and texturized melamine 58 in. board.

HANDLE Integrated in the front of the furniture.

WALL HANGING BRACKET Hidden hanging bracket of directly assembled with great resistance and depth regulations.

HINGE 105° opening, 13/8 in. cap, easy assembly and soft close system.

LEGS Metallic in bright chrome finish.

PIPE DEPTH

Pipe depth $2^{1/54}$ in.

LOGIC collection

Set 48 in. Depth 18 in. 4 Doors







Sandy Grey



Essence Wenge

White

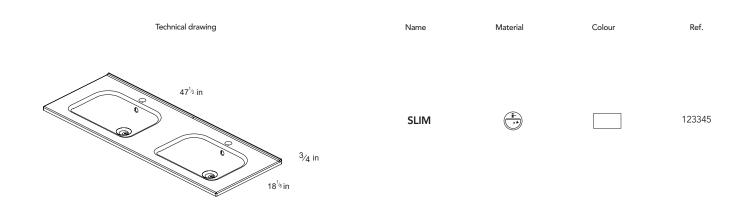
••

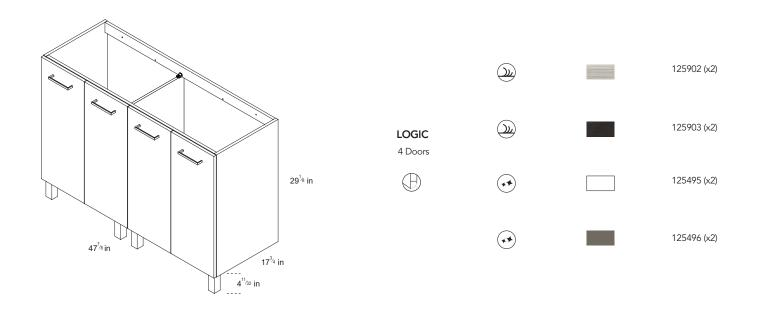
Anthracite











STRUCTURE	High gloss lacquered 5/8 in. board and texturized melamine 5/8 in. board.
FRONT	High gloss lacquered 5/8 in. board and texturized melamine 5/8 in. board.
HANDLE	Integrated in the front of the furniture.
WALL HANGING BRACKET	Hidden hanging bracket of directly assembled with great resistance and depth regulations.
HINGE	105° opening, 1 ^{3/8} in. cap, easy assembly and soft close system.
LEGS	Metallic in bright chrome finish.
PIPE DEPTH	Pipe depth 2 ^{1/54} in.

START pack Set 20 in. · Depth 14 in. · 2 Doors







Sandy Grey





Essence Wenge

•

White

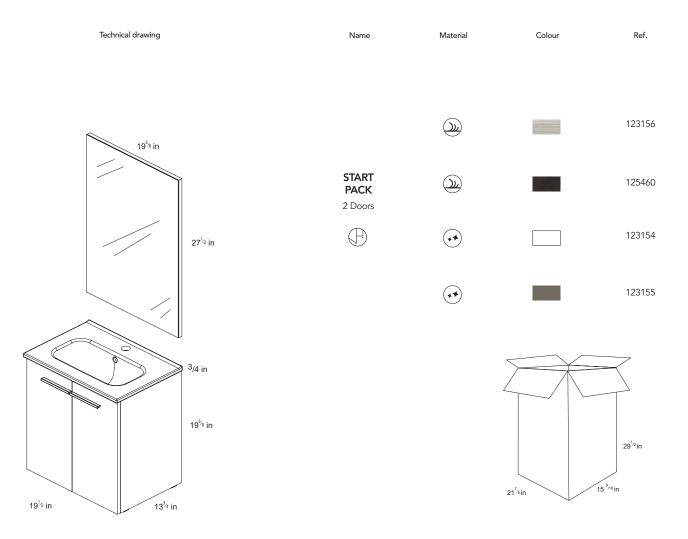


Anthracite









START pack (unit + washbasin + mirror) all in one pack.

STRUCTURE	High gloss lacquered 5/8 in. board and texturized melamine 5/8 in. board.
FRONT	High gloss lacquered 5/8 in. board and texturized melamine 5/8 in. board.
HANDLE	Metallic handle in bright chrome finish.
HINGE	105° opening, Ø1 ^{3/8} in. cap, easy assembly and soft close system.
MIRROR	Mirror 1/8 in. Rear part with 5/8 in. board.
WALL HANGING BRACKET	Hidden hanging bracket for hidden installation with great resistance and depth and height regulations.
WASHBASIN	Ceramic washbasin with 14 ^{3/16} in. depht.



Technical drawing

Measures

Ref.

122547

1) 24 in

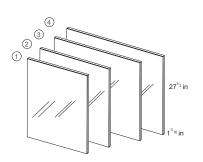
② 32 in 122549 (3) 40 in

48 in

122551 122552

MURANO

Includes hole on the backboard for the transformer.



Finishes •



(Melamine

Sandy Grey



ELEGANCE - LOGIC - START

Essence Wenge



ELEGANCE - LOGIC - START



Wrapping foil in 2D

Nordic Oak



AMBRA - BELLE - CONCERT

Samara Ash



AMBRA - BELLE - CONCERT

White



AMBRA - BELLE - CONCERT

Sand



AMBRA



White

Anthracite



ELEGANCE - LOGIC - START



ELEGANCE - LOGIC - START

Iconographie





High Gloss Lacquered



Wrapping foil in 2D



Ceramic Washbasin



Soft Close System Drawers



Soft Close System Doors



Opening of Right Door



Opening of Left Door

Ambra - Belle - Concert - Elegance - Logic - Start

4321 Township Line Road Skippack, PA 19474 - USA P 215 513 9400 - F 610 831 0215 info@wsbathcollections.com www.wsbathcollections.com

